

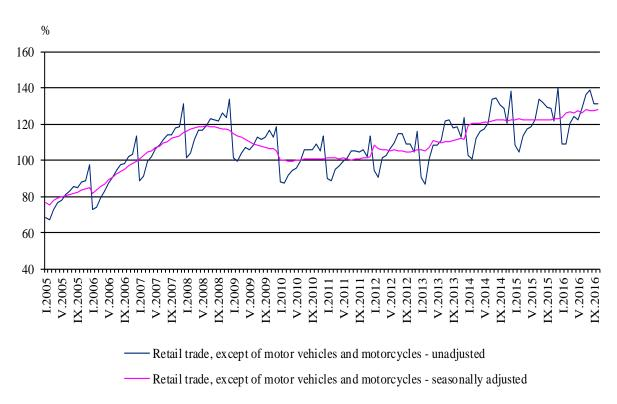


TURNOVER INDICES IN 'RETAIL TRADE, EXCEPT OF MOTOR VEHICLES AND MOTORCYCLES' IN OCTOBER 2016^{1, 2}

According to the preliminary seasonally adjusted data³ in October 2016 the turnover in 'Retail trade, except of motor vehicles and motorcycles' at constant prices increased by 0.5% compared to the previous month.

In October 2016 the working day adjusted⁴ turnover in 'Retail trade, except of motor vehicles and motorcycles' increased by 2.9% in comparison with the same month of the previous year.

Figure 1. Turnover Indices in 'Retail trade, except of motor vehicles and motorcycles' (2010 = 100)



¹ Data for October 2016 are preliminary.

² The monthly turnover indices reflect the short-term changes in the value of this indicator between two compared periods at constant prices. The information may be used to assess the current situation and the trends in the development of the trade sector as well as for short-term forecasts. In order to calculate the indices trade enterprises are observed by using a representative sample that forms about 70% of the annual receipts of the observed aggregate. The monthly turnover indices are calculated with 2010 as a base year.

³ Seasonal adjustment is a statistical method which eliminates the seasonal component of time series.

⁴ Working day adjustment is an adjustment for variations caused by calendar effects, different number of calendar and working days in the months, national holydays and outliers (for example the presence of more non-working days in May could contribute to the decline in the retail trade).

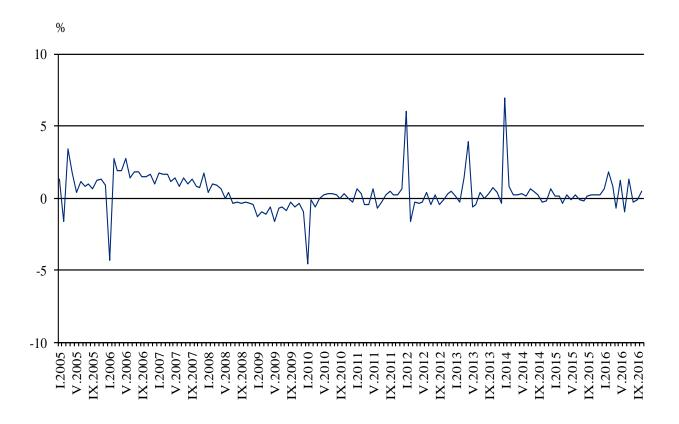




Monthly changes

In October 2016 compared to the previous month **the turnover** increased in the 'Retail sale of computers, peripheral units and software; telecommunications equipment' by 3.4%, in the 'Retail sale of textiles, clothing, footwear and leather goods' by 0.6% and in the 'Retail sale of audio and video equipment; hardware, paints and glass; electrical household appliances' by 0.4%. More significantly decrease was registered in the 'Dispensing chemist; retail sale of medical and orthopaedic goods, cosmetic and toilet articles' - 1.8% and in the 'Retail sale of automotive fuel' - 1.2%.

Figure 2. Change of turnover in 'Retail trade, except of motor vehicles and motorcycles' compared to the previous month (Seasonally adjusted)







Annual changes

In October 2016 compared to the same month of 2015 **the turnover** increased more significantly in the 'Retail sale of textiles, clothing, footwear and leather goods' by 11.4%, in the 'Retail sale of food, beverages and tobacco' by 9.6% and in the 'Retail sale via mail order houses or via Internet' by 6.6%. A decrease was registered in the 'Retail sale of audio and video equipment; hardware, paints and glass; electrical household appliances' - 3.8%, in the 'Retail sale of automotive fuel' - 3.3% and in the 'Retail sale in non-specialised stores' - 2.8%.

Figure 3. Change of turnover in 'Retail trade, except of motor vehicles and motorcycles' compared to the same month of the previous year (Working day adjusted)

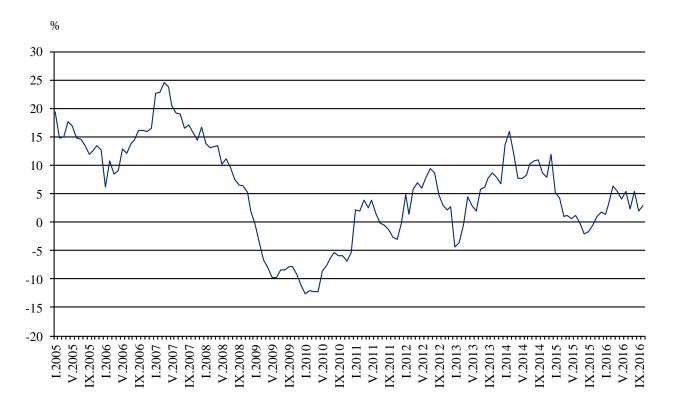






Table 1

www.nsi.bg

Annex

Change of turnover in

'Retail trade, except of motor vehicles and motorcycles' at constant prices compared to the previous month¹

compared to the pro	evious	mont	h¹								
					(Pe	r cent)					
E	2016										
Economic activities	V	VI	VII	VIII	IX	X					
Retail trade, except of motor vehicles and motorcycles	1.2	-1.0	1.3	-0.3	-0.1	0.5					
Retail sale of food, beverages and tobacco	-1.9	-1.0	-0.3	-0.9	-0.4	-0.2					
Retail sale in non-specialised stores with food, beverages or tobacco predominating	-2.2	-0.8	-0.2	0.7	1.1	1.5					
Retail sale of food, beverages and tobacco in specialised stores	-6.8	-0.7	2.1	-0.5	-2.2	1.3					
Retail sale of non-food products (except fuel) of which:	2.1	-1.0	-0.8	0.6	-0.5	0.3					
Other retail sale in non-specialised stores	1.7	-0.3	-0.7	-0.1	-0.5	-0.3					
Retail sale of textiles, clothing, footwear and leather goods in specialised stores	-1.5	0.8	-2.1	3.3	1.3	0.6					
Retail sale of audio and video equipment; hardware, paints and glass; electrical household appliances, etc. in specialised stores	1.6	0.4	-1.6	-0.4	-2.2	0.4					
Retail sale of computers, peripheral units and software; telecommunications equipment, etc. in specialised stores	3.6	0.9	-2.2	3.2	-0.5	3.4					
Dispensing chemist; retail sale of medical and orthopaedic goods, cosmetic and toilet articles in specialised stores	1.3	1.3	0.9	1.9	-2.1	-1.8					
Retail sale via mail order houses or via Internet	-2.4	-4.4	0.0	9.3	-2.3	-0.5					
Retail sale of automotive fuel in specialised stores	0.1	0.3	-0.7	-1.2	-3.1	-1.2					

¹ Seasonally adjusted.





Change of turnover in
'Retail trade, except of motor vehicles and motorcycles' at constant prices compared to the same month of the previous year¹

					(P	er cent)					
Economic activities	2016										
Economic activities	V	VI	VII	VIII	IX	X					
Retail trade, except of motor vehicles and motorcycles	4.0	5.4	2.3	5.3	2.0	2.9					
Retail sale of food, beverages and tobacco	9.2	7.1	7.3	8.7	7.0	9.6					
Retail sale in non-specialised stores with food, beverages or tobacco predominating	8.9	7.0	6.7	8.0	7.6	10.1					
Retail sale of food, beverages and tobacco in specialised stores	9.9	6.2	11.3	14.1	4.3	6.6					
Retail sale of non-food products (except fuel)	0.8	4.1	-1.8	2.6	-0.3	0.7					
of which:											
Other retail sale in non-specialised stores	-5.0	0.1	-1.7	-1.0	-1.6	-2.8					
Retail sale of textiles, clothing, footwear and leather goods in specialised stores	7.5	14.7	2.8	9.2	14.5	11.4					
Retail sale of audio and video equipment; hardware, paints and glass; electrical household appliances, etc. in specialised stores	0.6	3.7	-3.0	0.7	-4.2	-3.8					
Retail sale of computers, peripheral units and software; telecommunications equipment, etc. in specialised stores	-6.8	0.6	-8.0	0.0	-4.7	3.7					
Dispensing chemist; retail sale of medical and orthopaedic goods, cosmetic and toilet articles in specialised stores	4.5	6.9	6.2	9.9	6.2	0.4					
Retail sale via mail order houses or via Internet	13.5	-2.1	-9.1	11.0	6.1	6.6					
Retail sale of automotive fuel in specialised stores	3.3	6.6	3.6	4.5	-1.1	-3.3					

¹ Working day adjusted.





Table 3 Turnover Indices in 'Retail trade, except of motor vehicles and motorcycles' at constant prices (Seasonally adjusted, 2010 = 100)

T	2016												
Economic activities	X	2015 XI	XII	Ι	II	III	IV	V	VI	VII	VIII	IX	X
Retail trade, except of motor vehicles and motorcycles	122.5	122.7	123.0	123.7	125.9	126.9	126.0	127.4	126.2	127.8	127.4	127.2	127.9
Retail sale of food, beverages and tobacco	129.6	128.8	128.5	151.5	150.4	149.4	147.6	144.8	143.3	142.9	141.6	141.0	140.8
Retail sale in non- specialised stores with food, beverages or tobacco predominating	132.3	130.6	130.8	151.4	149.7	148.6	144.4	141.2	140.0	139.8	140.8	142.2	144.4
Retail sale of food, beverages and tobacco in specialised stores	125.1	125.5	125.5	151.1	150.8	149.9	146.3	136.3	135.5	138.4	137.7	134.7	136.4
Retail sale of non-food products (except fuel)	120.0	119.8	119.3	119.1	119.1	119.4	120.7	123.2	122.0	121.1	121.7	121.2	121.5
of which:													
Other retail sale in non- specialised stores	125.6	125.0	124.4	123.2	123.5	122.4	122.6	124.7	124.3	123.5	123.3	122.8	122.4
Retail sale of textiles, clothing, footwear and leather goods in specialised stores	125.9	125.6	129.7	134.2	135.0	140.6	137.1	135.1	136.2	133.3	137.7	139.5	140.3
Retail sale of audio and video equipment; hardware, paints and glass; electrical household appliances, etc. in specialised stores	115.4	115.5	114.2	114.3	116.8	115.4	115.3	117.1	117.6	115.7	115.2	112.6	113.1
Retail sale of computers, peripheral units and software; telecommunications equipment, etc. in specialised stores	95.4	95.0	94.9	79.8	83.1	85.8	88.4	91.6	92.4	90.4	93.2	92.8	95.9
Dispensing chemist; retail sale of medical and orthopaedic goods, cosmetic and toilet articles in specialised stores	162.3	160.6	162.0	157.9	164.5	164.2	163.2		167.5	169.0	172.2	168.5	165.5
Retail sale via mail order houses or via Internet	223.6	231.6	232.7	219.3	219.1	226.8	238.3	232.5	222.3	222.4	243.1	237.4	236.2
Retail sale of automotive fuel in specialised stores	105.3	109.4	126.3	104.8	108.8	114.1	112.7	112.8	113.1	112.3	111.0	107.6	106.3





Table 4 Turnover Indices in 'Retail trade, except of motor vehicles and motorcycles' at constant prices $(Working\ day\ adjusted,\ 2010=100)$

Economic sotiuities	2013	2014		2015		2016									
Economic activities	X	X	X	XI	XII	Ι	II	III	IV	V	VI	VII	VIII	IX	X
Retail trade, except of motor vehicles and motorcycles	118.3	128.6	128.0	122.0	140.9	109.2	108.4	120.6	123.6	122.3	128.7	136.4	138.7	131.0	131.7
Retail sale of food, beverages and tobacco Retail sale in non- specialised stores with food, beverages	109.3	131.3	131.9	123.7	148.2	137.7	130.5	140.3	141.7	140.2	140.9	152.0	157.0	142.1	144.6
or tobacco predominating Retail sale of food, beverages and tobacco in specialised	108.7	131.1	132.5	124.0	149.0	138.5	131.5	140.7	142.2	140.9	140.7	152.4	156.9	142.7	145.8
stores	113.1	132.0	128.3	122.5	144.7	132.7	125.7	138.3	139.8	134.1	141.1	150.3	157.7	137.8	136.7
Retail sale of non-food products (except fuel) of which:	127.2	128.1	129.5	124.2	147.0	99.3	99.8	111.7	116.8	116.2	123.9	127.6	130.9	128.1	130.4
Other retail sale in non-specialised stores Retail sale of textiles, clothing, footwear	119.9	124.0	122.1	124.8	154.8	101.7	99.2	112.6	114.1	117.1	131.2	142.4	146.8	133.4	118.6
and leather goods in specialised stores Retail sale of audio and video equipment; hardware, paints and glass; electrical household appliances, etc. in specialised	144.6	143.9	133.6	124.2	173.3	111.3	104.8	119.0	135.9	131.6	139.8	139.4	146.1	156.6	148.8
stores Retail sale of computers, peripheral units and software; telecommunications equipment, etc. in	129.9	132.0	135.3	126.6	149.8	83.5	84.9	98.8	108.7	108.0	120.5	126.8	124.8	121.7	130.2
specialised stores Dispensing chemist; retail sale of medical and orthopaedic goods, cosmetic and toilet articles in	110.7	98.6	96.9	93.2	110.4	68.8	73.2	82.4	86.9	85.9	94.3	93.5	99.2	100.6	100.5
specialised stores Retail sale via mail order houses or via	136.7	155.1	168.4	157.9	175.8	159.3	161.2	167.3	163.0	161.8	161.0	166.7	174.2	163.0	169.1
Internet Retail sale of automotive fuel in	221.4	230.5	237.3	282.1	294.4	203.9	209.7	213.9	213.8	215.6	216.2	209.6	228.9	232.9	252.9
specialised stores	110.2	125.0	117.0	114.8	112.4	87.0	89.2	109.4	110.1	108.1	121.5	132.9	127.6	120.3	113.2