

EMPLOYEES UNDER LABOUR CONTRACT AND GROSS AVERAGE WAGES AND SALARIES, FIRST QUARTER OF 2014

According to the preliminary data of the National Statistical Institute (NSI) at the end of March 2014 the **number of employees** under labour contract has increased by 8.5 thousand or 0.4% as compared to the end of December 2013 and reached 2.22 million. The highest increase was observed in economic activities "Agriculture, forestry and fishing" - 6.6%, "Professional, scientific and technical activities" - 3.1% and "Information and communication" - 2.9%. The highest decrease of employees was recorded in "Administrative and support service activities" - 6.9% and "Water supply, sewerage, waste management and remediation activities" - 3.4%.

In the structure of employees by economic activities the biggest relative share of employees was in "Manufacturing" - 21.9% and "Wholesale and retail trade; repair of motor vehicles and motorcycles" - 17.4%.

At the end of March 2014 as compared to March 2013 the number of employees under labour contract has declined by 14.5 thousand or 0.7%. The highest decrease in absolute figures was observed in economic activities "Administrative and support service activities" - 20.2 thousand, "Other services activities" - 1.8 thousand and "Water supply, sewerage, waste management and remediation activities" - 1.4 thousand. In percentages the highest decrease was in "Administrative and support service activities" - 15.1% and "Other services activities" - by 5.0%.

The **average monthly wages and salaries** of the employees under labour contract in January was 794 BGN, in February - 780 BGN and in March 2014 - 813 BGN.

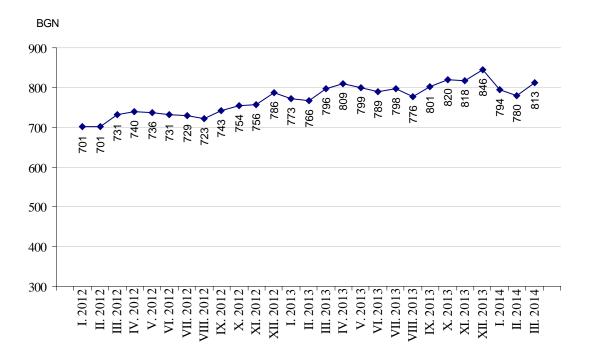


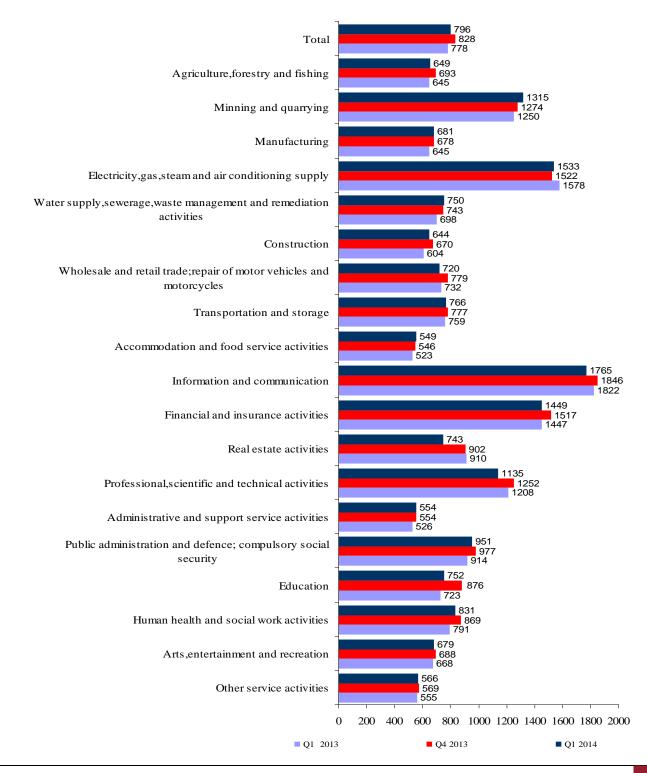
Figure 1. Average wages and salaries by months





In the first quarter of 2014 in comparison with the fourth quarter of 2013 the average monthly wages and salaries have decreased by 3.9% getting 796 BGN. The highest decrease in wages and salaries was reported in "Real estate activities" - 17.6%, "Education" -14.2% and "Wholesale and retail trade; repair of motor vehicles and motorcycles" - 7.6%.

Figure 2. Average monthly wages and salaries of the employees under labour contract by economic activities (BGN)



2 "P. Volov" Str., 1038 Sofia, Bulgaria, tel. +359 2 9857 633





Compared to the first quarter of 2013 the average monthly wages and salaries in the first quarter of 2014 have risen by 2.3%. The highest growth rates were recorded in economic activities: "Water supply, sewerage, waste management and remediation activities" - 7.4%, "Construction" - 6.6% and "Manufacturing" - 5.6%.

The economic activities with the highest wages and salaries in the fourth quarter of 2014 were:

- "Information and communication" 1 765 BGN
- "Electricity, gas, steam and air conditioning supply" 1 533 BGN
- "Financial and insurance activities" 1 449 BGN.

The lowest wages and salaries were recorded in:

- Accommodation and food service activities" 549 BGN
- Administrative and support service activities" 554 BGN
- "Other services activities" 566 BGN.

In comparison with a year earlier the average monthly wages and salaries in public sector have grown by 7.0%, while in private sector - by 0.5%.

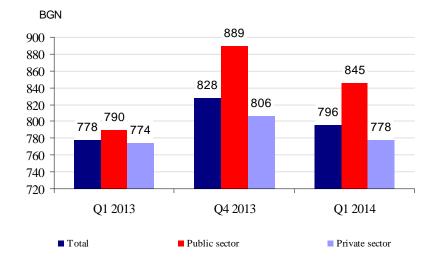


Figure 3. Average monthly wages and salaries by kind of ownership





Methodological notes

The source of information is the Quarterly Survey on employees, hours worked, wages and salaries, and other expenditures paid by the employer. It is sample survey which main purpose is to make a study of the current state and dynamics of some main aspects of labour market. The sample used for the survey is a stratified random sample without replacement. Stratification criteria used include: economic activity (NACE rev.2), size of the enterprise (according to the number of employees) and regional breakdown (28 districts, NUTS3).

More methodological information on the quarterly survey and data could be found on NSI official web page - <u>http://www.nsi.bg/otrasalen.php?otr=51</u>.





Annex

Table 1

Employees under labour contract at the end of the month by economic activities in 2014¹

| | | | (Numbers) |
|---|---------|----------|-----------|
| Economic activity | 2014 | | |
| | January | February | March |
| Total | 2211578 | 2213618 | 2216090 |
| Agriculture, forestry and fishing | 64630 | 65593 | 69975 |
| Mining and quarrying | 23605 | 23587 | 23744 |
| Manufacturing | 484758 | 485442 | 486322 |
| Electricity, gas, steam and air conditioning supply | 30822 | 30763 | 30787 |
| Water supply, sewerage, waste management and remediation | | | |
| activities | 35271 | 35130 | 35102 |
| Construction | 124201 | 125330 | 126152 |
| Wholesale and retail trade; repair of motor vehicles and | | | |
| motorcycles | 386965 | 386872 | 386596 |
| Transportation and storage | 133310 | 133197 | 132509 |
| Accommodation and food service activities | 94530 | 94465 | 95777 |
| Information and communication | 69784 | 70108 | 70008 |
| Financial and insurance activities | 56863 | 56074 | 56497 |
| Real estate activities | 23325 | 23154 | 23175 |
| Professional, scientific and technical activities | 73854 | 73796 | 74199 |
| Administrative and support service activities | 121006 | 119878 | 114224 |
| Public administration and defence; compulsory social security | 115110 | 115731 | 115697 |
| Education | 169357 | 169735 | 169510 |
| Human health and social work activities | 138299 | 138367 | 138376 |
| Arts, entertainment and recreation | 32228 | 32490 | 32968 |
| Other service activities | 33660 | 33906 | 34472 |

¹Preliminary data





Table 2

Average monthly wages and salaries of the employees under labour contract by economic activities in 2014¹

| | | | (BGN) | |
|--|---------|----------|-------|--|
| Economic activity | 2014 | | | |
| | January | February | March | |
| Total | 794 | 780 | 813 | |
| Agriculture, forestry and fishing | 628 | 634 | 684 | |
| Mining and quarrying | 1284 | 1133 | 1528 | |
| Manufacturing | 669 | 671 | 703 | |
| Electricity, gas, steam and air conditioning supply | 1504 | 1573 | 1522 | |
| Water supply, sewerage, waste management and remediation activities | 722 | 744 | 785 | |
| Construction | 627 | 632 | 671 | |
| Wholesale and retail trade; repair of motor vehicles and motorcycles | 722 | 709 | 728 | |
| Transportation and storage | 754 | 775 | 770 | |
| Accommodation and food service activities | 550 | 536 | 561 | |
| Information and communication | 1746 | 1716 | 1832 | |
| Financial and insurance activities | 1441 | 1423 | 1484 | |
| Real estate activities | 732 | 725 | 770 | |
| Professional, scientific and technical activities | 1104 | 1131 | 1169 | |
| Administrative and support service activities | 545 | 538 | 579 | |
| Public administration and defence; compulsory social security | 1087 | 876 | 892 | |
| Education | 751 | 747 | 759 | |
| Human health and social work activities | 818 | 821 | 854 | |
| Arts, entertainment and recreation | 691 | 646 | 701 | |
| Other service activities | 563 | 561 | 573 | |

¹Preliminary data